




	Tuxedo Junction Quilt			
Pieces to Treasure • 82" x 82"				
PTT 267 Retail				



Yardage Requirements	1 Quilt	10 Quilts
<b>12218 14</b>	Piecing <b>FQ</b>	2 1/2 yds
12218 15 7 <sup>-52106</sup> 76403 3	Piecing <b>FQ</b>	2 1/2 yds
12218 16	Piecing <b>FQ</b>	2 1/2 yds
<b>12218 17</b>	Piecing <b>FQ</b>	2 1/2 yds
<b>12218 18</b>	Piecing <b>FQ</b>	2 1/2 yds
12218 19	Piecing <b>FQ</b>	2 1/2 yds



<b>12218 28</b>	Piecing <b>FQ</b>	2 1/2 yds
<b>12218 29</b>	Piecing <b>FQ</b>	2 1/2 yds
<b>12218 30</b>	Piecing <b>FQ</b>	2 1/2 yds
<b>12218 31</b>	Piecing <b>FQ</b>	2 1/2 yds
<b>12218 32</b>	Piecing <b>FQ</b>	2 1/2 yds
<b>12218 33</b>	Piecing <b>FQ</b>	2 1/2 yds
<b>12218 34</b>	Piecing <b>FQ</b>	2 1/2 yds
<b>12218 35</b>	Piecing <b>FQ</b>	2 1/2 yds
<b>12218 24</b>	First Border <b>20"</b>	5 3/4 yds
<b>12218 17</b>	Second Bc 1 1/3 yds	order 13 1/3 yds
<b>12218 11</b>	Backing <b>5 yds</b>	50 yds
9900 200	Backgroun	nd













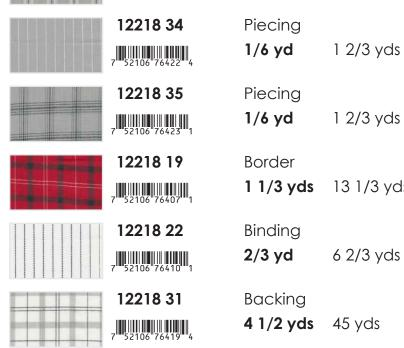
Barn Dance Quilt			
Pieces to Treasure • 78" x 78"			
PTT 268	Retail	8 50044 74816	,III,
Yardag	e Requiremer	nts 1 Quilt	10 Quilts
	9900 200	Backgrour	nd

	<b>7900 200</b>	Backgroun <b>2 1/2 yds</b>	
	<b>12218 11</b>	Piecing <b>1/4 yd</b>	2 1/2 yds
	<b>12218 12</b>	Piecing <b>1/4 yd</b>	2 1/2 yds
, III	<b>12218 13</b>	Piecing <b>1/4 yd</b>	2 1/2 yds
,	<b>12218 14</b>	Piecing <b>1/4 yd</b>	2 1/2 yds
7	<b>12218 15</b>	Piecing <b>1/4 yd</b>	2 1/2 yds
τ <sup>μ</sup>	<b>12218 16</b>	Piecing <b>1/4 yd</b>	2 1/2 yds
Ţ		Piecing <b>1/4 yd</b>	2 1/2 yds
, III , I		Piecing <b>1/4 yd</b>	2 1/2 yds
		Piecing <b>1/4 yd</b>	2 1/2 yds

<b>12218 20</b>
<b>12218 21</b>
<b>12218 22</b>
<b>12218 23</b>
 <b>12218 24</b>
<b>12218 25</b>
<b>12218 26</b>
<b>12218 27</b>
<b>12218 28</b>
<b>12218 29</b>
<b>12218 30</b>
<b>12218 31</b>
<b>12218 32</b>
<b>12218 33</b>

Diaging	
Piecing <b>1/4 yd</b>	2 1/2 yds
Piecing <b>1/6 yd</b>	1 2/3 yds






1	1 2/3 yds
r yds	13 1/3 yds
g	6 2/3 yds
ng y <b>ds</b>	45 yds

**APRIL DELIVERY** 





Whirlygig	Quilt	
Pieces to T	reasure • 72" >	<b>x 82</b> "
PTT 269	Retail	8 <sup>5004474817<sup>4</sup>4</sup>
-		



Yardage Requirements	1 Quilt	10 Quilts
12218LC	Piecing	
7 52106 76394 4	1 LC	10 LC
12218 18	Border	
7 52106 76406 4	1 1/4 yds	12 1/2 yds
9900 185	Backgrour	nd
7 52106 93074 2	3 3/4 yds	37 1/2 yds
12218 11	Binding	
7" 52106"76397" 5	2/3 yd	6 2/3 yds
12220 13	Backing	







An ideal quilt for a kit and a sew-along. The blocks can be arranged in ombre or a random fashion.





French Connection					
Pieces to T	Pieces to Treasure • 3 Sizes				
PTT 270	PTT 270 Retail				
		**			
	70'	' x 70"			



Yardage	Requirements	1 Quilt	10 Quilts
	12218 13	Piecing	
	7"52106"76401"9	1/3 yd	3 1/3 yds
	12218 14	Piecing	
	7 52106 76402 6	1/3 yd	3 1/3 yds
	12218 21	Piecing	
	7 52106 76409 5	1/3 yd	3 1/3 yds
	12218 23	Piecing	
	7 52106 76411 8	1/3 yd	3 1/3 yds
	12218 24	Piecing	
	7 52106 76412 5	1/3 yd	3 1/3 yds
	12218 31	Piecing	
	7 52106 76419 4	1/3 yd	3 1/3 yds
	12218 33	Piecing	
	7 52106 76421 7	1/3 yd	3 1/3 yds
	12219 11	Piecing	0.1.(0
2 DE	7 52106 76427 9	1/3 yd	3 1/3 yds
	12219 12	Piecing	0.1/0
	7 52106 76428 6	1/3 yd	3 1/3 yds
	12219 13	Piecing	0.1/0da
	7 52106 76429 3	1/3 yd	3 1/3 yds
· · · · ·	12220 11	Piecing	
•	7 52106 76430 9	1/3 yd	3 1/3 yds
	12220 12	Piecing	0.1.40
	7 <sup>11</sup> 52106 <sup>1</sup> 76431 <sup>11</sup> 6	1/3 yd	3 1/3 yds
	12218 24	First borde	-
	7 52106 76412 5	2/3 yd	6 2/3 yds
to to the	12219 11	Second b	order



Can use Layer Cakes for the piecing sections and add prints as yardage.



4





70" x 86"

Yardage Requirements	1 Quil <del>l</del>	10 Quilts
7 <sup>11</sup> 52106 <sup>17</sup> 6401 <sup>11</sup> 9	Piecing <b>1/2 yd</b>	5 yds
12218 14 7 <sup>11111111111111111111111111111111111</sup>	Piecing <b>1/2 yd</b>	5 yds
<b>12218 21</b>	Piecing <b>1/2 yd</b>	5 yds
12218 23 7 <sup>-52106</sup> 76411 <sup>-8</sup>	Piecing <b>1/2 yd</b>	5 yds
12218 24	Piecing <b>1/2 yd</b>	5 yds
12218 31 7 <sup>11111111111111111111111111111111111</sup>	Piecing <b>1/2 yd</b>	5 yds
12218 33 7 <sup>11</sup> 52106 76421	Piecing <b>1/2 yd</b>	5 yds
12219 11 7 <sup>-52106 76427</sup> 9	Piecing <b>1/2 yd</b>	5 yds
12219 12 7 <sup>-52106 76428 6</sup>	Piecing <b>1/2 yd</b>	5 yds
12219 13 7-52106 76429 3	Piecing <b>1/2 yd</b>	5 yds
12220 11 52106 76430 9	Piecing <b>1/2 yd</b>	5 yds
12220 12 7 <sup>-52106</sup> 76431 <sup>-6</sup>	Piecing <b>1/2 yd</b>	5 yds

### 1 Quilt Yardage Requirements 10 Quilts 12218 13 Piecing 1/2 yd 5 yds 7 52106 76401 9 12218 14 Piecing 1/2 yd 5 yds 7 52106 76402 6 12218 21 Piecing 1/2 yd 5 yds 7 52106 76409 5 12218 23 Piecing 1/2 yd 5 yds 7 52106 76411 8 12218 24 Piecing 1/2 yd 5 yds 7 52106 76412 5 12218 31 Piecing 1/2 yd 5 yds 7 52106 76419 4 12218 33 Piecing 1/2 yd 5 yds 7 52106 76421 7 12219 11 Piecing 1/2 yd 5 yds 7 52106 76427 9 12219 12 Piecing 1/2 yd 5 yds 52106 76428 6 12219 13 Piecing 1/2 yd 5 yds 12220 11 Piecing 1/2 yd 5 yds 7 52106 76430 9 12220 12 Piecing 1/2 yd 5 yds

### 86" x 86"













First border 6 2/3 yds 2/3 yd

Second border **1 1/2 yds** 15 yds

Binding 2/3 yd 6 2/3 yds

Backing **4 1/2 yds** 45 yds







12219 11 52106 76427 9





7 52106 76447 7

First border 3/4 yd 7 1/2 yds Second border **1 3/4 yds** 17 1/2 yds Binding 2/3 yd 6 2/3 yds

Backing **5 1/2 yds** 55 yds

**APRIL DELIVERY** 



	Moda FABRICS + SUPPLIES®

Flourish Runner				
Pieces to Treasure • 60" x 18"				
PTT 271	Retail	8	0044 74819 8	
White	Manufacture	Blue	Black	



### White Colourway Yardage Requirements 1 Quilt 10 Quilts HHH+ 12218PP Applique & piecing 1 Charm 10 Charm 7 52106 76396 8 Pack Packs 992 340 Runner 11/2 yds 15 yds 7 52106 76444 6 12219 12 Applique 10" 3 yds 7 52106 76428 6 992 341 Backing 1 3/4 yds 17 1/2 yds 7 52106 76445 3

### Blue Colourway

Yardage	Requirements	1 Quilt	10 Quilts
HIT!	12218PP	Applique 8	& piecing
Period	7 <sup>11</sup> 52106 76396 8	1 Charm Pack	10 Charm Packs
	<b>992 342</b>	Runner 1 1/2 yds	15 yds
	<b>12219 11</b>	Applique <b>10</b> "	3 yds
	<b>992 338</b>	Backing <b>1 3/4 yds</b>	17 1/2 yds

### Black Colourway

Yardage	Requirements	1 Quilt	10 Quilts
	12218PP	Applique	& piecing
7 52106 76396 8	1 Charm	10 Charm	
7""52106"76396""8		Pack	Packs









Runner

11/2 yds 15 yds

Applique 10" 3 yds

Backing **1 3/4 yds** 17 1/2 yds





Pieces to Treasure • Runner & Pillow

Be My Valentine

	FABRICS + SUPPLIES®

Retail	8 <sup>110</sup> 50044 <sup>17</sup> 74820 <sup>11</sup> 4	



Yardage	Requirements	1 Quilt	10 Quilts
	Runner 18	" x 54"	
	9900 200	Backgroun	d
	7 52106 96726 7	1/3 yd	3 1/3 yds
	992 333	Runner from	nt
	7" 52106 76437" 8	1 1/4 yds	12 1/2 yds
	992 332	Backing	
	7 52106 76436 1	1 3/4 yds	17 1/2 yds
	12218 11	Piecing Ap	oplique
	7" 52106 76397" 5	1/4 yd	2 1/2 yds
ale for the second second	12218 12	Piecing Ap	oplique
	7 52106 76399 9	1/4 yd	2 1/2 yds
	12218 14	Piecing Ap	oplique
	7" 52106 76402 6	1/4 yd	2 1/2 yds
	12218 15	Piecing Ap	oplique
	7 <sup>11</sup> 52106 <sup>1</sup> 76403 <sup>11</sup> 3	1/4 yd	2 1/2 yds
	12219 12	Piecing Ap	oplique
Ende	7 52106 76428 6	1/4 yd	2 1/2 yds
	12218 16	Borders & /	Applique
	7 <sup>11</sup> 52106 <sup>11</sup> 76404 <sup>11</sup> 0	1/3 yd	3 1/3 yds
	<b>B</b> 11 - 0 41		
	Pillow 24"	x 15″	
	000 000		

	<b>992 332</b> 7 <sup>52106 76436</sup> 1
۲	<b>12220 12</b>

Backing Fabric 1/2 yd 5 yds

Pillow border

Fringing

**1 1/4 yds** 12 1/2 yds



12221 11







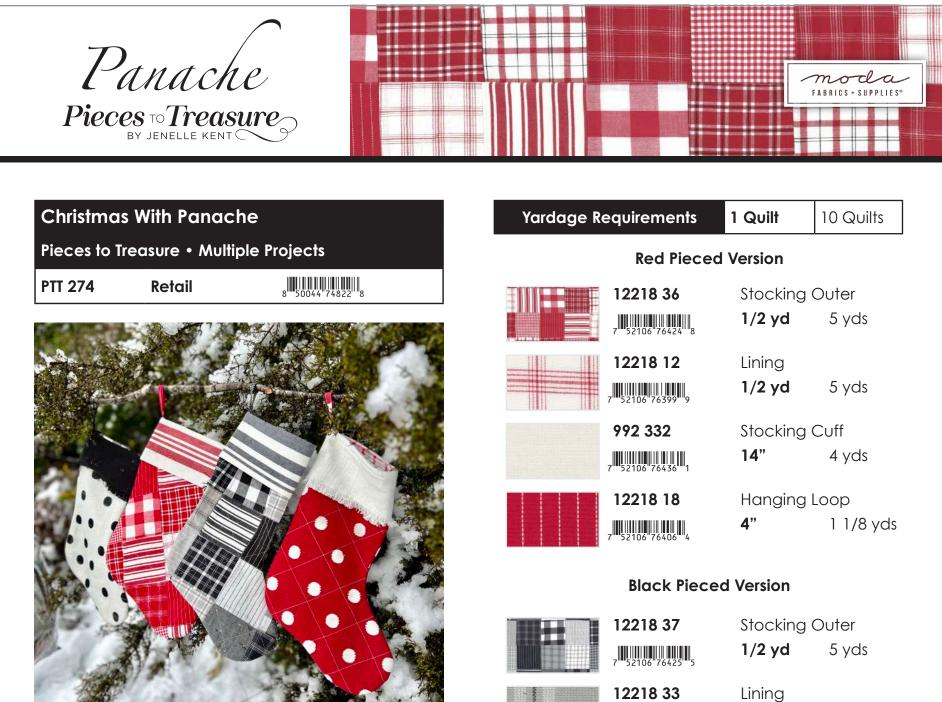
1/3 yd	3 1/3 yds
Piecing <b>1/3 yd</b>	3 1/3 yds
Piecing <b>1/3 yd</b>	3 1/3 yds
Piecing b	ackground
1/3 yd	3 1/3 yds



7

Piec.	ANACA es to Treas by jenelle kent (	e ure			HABRICS + SUPPLIES®	
	reasure • 2 Size		Yardage Requir	rements 1 Qu Lg 22" x 14" x 9		
PTT 273	Retail	8 <sup>11</sup> 50044 74821 1		18 37 Bag 	g Outer I <b>yd</b> 71/2 yds	
10-			an a	18 33 Linii	•	
					g Base 2 <b>yd</b> 5 yds	
					g ends & pockets <b>/4 yds</b> 12 1/2 yds	
				Sm 17" x 11" x	8"	
					g Outer Pockets <b>/3 yds</b> 13 1/3 yds	
			A A A A A A A A A A A A A A A A A A A		g Base 2 <b>yd</b> 5 yds	
				1911 Bag 	g Ends & Side pockets <b>2 yd</b> 5 yds	
				1821 Linii	ng <b>/3 yds</b> 13 1/3 yds	





12210 3/
7 52106 76425 5
12218 33
7 52106 76421 7
992 335
7 52106 76439 2
12218 25



Hanging Loop **4**" 1 1/8 yds

Stocking Cuff

5 yds

4 yds

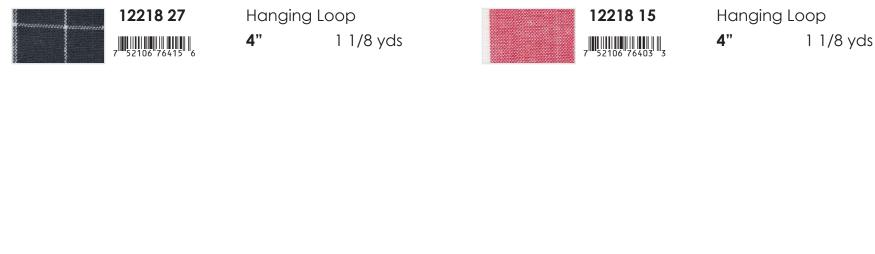
1/2 yd

14"

# **Red Spotted Version**

<b>12220 12</b>
<b>12218 11</b>
<b>12221 11</b>
12218 15

a version	
Stocking	Outer
1/2 yd	5 yds
Lining	
1/2 yd	5 yds
Stocking	Cuff
14"	4 yds



Stockings 18" x 12"

**Black Spotted Version** 

1 Quilt

1/2 yd

Lining 1/2 yd

14"

Stocking Outer

Stocking Cuff

10 Quilts

5 yds

5 yds

4 yds

Yardage Requirements

12220 11

7 52106 76430 9

12218 26

7 52106 76414 9

12221 13

7 52106 76435 4



9





**6" square** 1/3 yd







# Christmas With PanachePieces to Treasure • Multiple ProjectsPTT 274Retail8\*5004474822\*8



Throw 58" x 70"

Yardage	Requirements	1 Quilt	10 Quilts
	<b>993 27</b>	Body of Th <b>2 1/4 yds</b>	row 22 1/2 yds
	<b>12218 37</b>	Backing <b>3 1/2 yds</b>	35 yds
	<b>12218 24</b>	Bias Strips <b>1/3 yd</b>	3 1/3 yds
	12218 14	Applique I	Piecing



Applique Piecing <b>1/4 yd</b> 2 1/2 yds
Applique Piecing <b>1/4 yd</b> 2 1/2 yds

Applique Piecing



7 52106 76403 3

12218 16

7 52106 76404 0

12218 17

7 52106 76405 7

**1/4 yds** 2 1/2 yds

Applique **1/4 yds** 2 1/2 yds

Applique **1/4 yds** 2 1/2 yds

Applique **1/4 yds** 2 1/2 yds

**1/4 yd** 2 1/2 yds

 Applique
 Piecing

 1/4 yd
 2 1/2 yds

Applique border1/2 yd5 yds

 Applique Bkgnd.

 1/3 yd
 3 1/3 yds

Piecing **1/4 yd** 2 1/2 yds

APRIL DELIVERY









Yardage Requ	virements	1 Quilt	10 Quilts
	Joy Pillow 20	)" x 20"	
992	338	Pillow Bord	er
7 <sup>₩</sup> 5210	06 76442 2	1 1/2 yds	15 yds
122	18 26	Applique B	kgnd
7	06 76414 9	1/3 yd	3 1/3 yds
122	18 18	Applique	
7-5210	<b>16</b> 76406 4	1/3 yd	3 1/3 yds
122	21 11	Fringing	
7 5210	06 76433 0	1/4 yd	2 1/2 yds
122	20 12	Pillow Back	
7 5210	6 <sup>°°</sup> 76431 <sup>°°</sup> 6	2/3 yd	6 2/3 yds
House Pillow 17" x 33"			
992	2 337	Pillow Fron	t
7 <sup>₩</sup> 521	06 76441 5	1 yd	10 yds
99(	00 200	Piecing Ba	ickground
7 521	06 96726 7	1/4 yd	2 1/2 yds
122	218 26	Border on	piecing
7-521	06 76414 9	1/3 yd	3 1/3 yds
122	218 17	Applique F	Piecing
7-521	06 76405 7	1/4 yd	2 1/2 yds
122	218 25	Applique F	Piecing
7-521	06"76413"2	1/4 yd	2 1/2 yds



Applique Piecing 1/4 yd 2 1/2 yds



12218 27

7 52106 76415 6

12218 32

7 52106 76420 0









Applique Piecing 1/4 yd 2 1/2 yds

Applique Piecing 1/4 yd 2 1/2 yds

Applique Piecing 1/4 yd 2 1/2 yds

Pillow Back 1/3 yd 3 1/3 yds

Pillow Back 1 yd 10 yds

> **APRIL DELIVERY** 12





Bauble Pillow 18" x 18"



	-
Yardage Requirer	nents

7 52106 76438 5

 1 Quilt
 10 Quilts

 Pillow Front and Back

 1 1/4 yds
 12 1/2 yds

### Can use a charm pack, but yardage is listed here.


<b>12218 14</b> 7 <sup>111111111111111111111111111111111111</sup>	Applique 1/4 yd	2 1/2 yds
12218 19 7	Applique <b>1/4 yd</b>	2 1/2 yds
12218 21 7 <sup>11</sup> 52106 <sup>1</sup> 76409 <sup>1</sup> 5	Applique <b>1/4 yd</b>	2 1/2 yds
12218 23	Applique <b>1/4 yd</b>	2 1/2 yds
12218 25 7 <sup>™</sup> 52106 <sup>™</sup> 76413 <sup>™</sup> 2	Applique <b>1/4 yd</b>	2 1/2 yds
12218 26	Applique <b>1/4 yd</b>	2 1/2 yds
12218 27	Applique	

Hanging Decorations 4" x 4"



Yardage	Requirements	1 Quilt	10 Quilts
HH H	12218PP	Decoratio	ns
Preside	7 52106 76396 8	2 Charm Packs	20 Charm Packs

Decorations can be made using 2 charm packs and adding bits and pieces of Panche Toweling and Cotton Slubs










Bags of Style			
Pieces to T	reasure • 12"	x 14" x 5"	
PTT 275	Retail	8 50044 74823 5	
	AK.		






Yardage	Requirements	1 Quilt	10 Quilts
	Black Dot	Version	
	12220 13	Bag outer	
	7 52106 76432 3	2/3 yd	6 2/3 yds
-	12219 13	Bag top ar	nd fringing
	7 52106 76429 3	1/2 yd	5 yds
1 1	12218 22	Lining	
	7 52106 76410 1	1 yd	10 yds
	12221 13	Handles	
	7 52106 76435 4	4"	1 1/8 yds

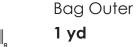
### **Grey Stripe Version**



Bag oute	r
1 yd	10 yds
Bag top, and hand <b>1/2 yd</b>	0 0
Lining 1 yd	10 yds

**Red Patchwork Version** 





Lining 1 yd 10 yds

10 yds

Top and fringing 14" 4 yds

4"

Handles

12218 36 7 52106 76424 8











12221 11

1 1/8 yds







# **Panache Quilt**

## Pieces to Treasure • 73" x 83"

Free Pattern available on piecestotreasure.com



(ardage	Requirements	1 Quilt	1
	Black Ve	ersion	
	<b>12219 13</b>	Centre 1 1/3 yds	1:
	<b>12218 22</b>	1st Border <b>3/4 yd</b>	7
	<b>12221 12</b>	2nd Borde <b>1/2 yd</b>	er 5
,	12220 11 7 <sup>11</sup> 52106 76430 9	3rd Border 1 1/4 yds	
	<b>12218 23</b>	Final Borde 1 1/2 yds	-
	<b>12218 29</b>	Binding <b>3/4 yd</b>	7
	<b>12218 37</b>	Backing <b>5 yds</b>	5





Ö



12221 11

**11/3 yds** 131/3 yds

1st Border 3/4 yd 7 1/2 yds

2nd Border

3rd Border

5 yds

1/2 yd 5 yds

11/4 yds 121/2 yds

10 Quilts

13 1/3 yds

7 1/2 yds

5 yds

12 1/2 yds

15 yds

7 1/2 yds

50 yds









**Red Version** 

Centre

12218 13 52106 76401 9





12218 16 7 52106 76404 0

12218 36 7 52106 76424 8 Final Border 11/2 yds 15 yds Binding 3/4 yd 7 1/2 yds Backing

50 yds

